A Kinetics Study of Solvent Effect on Thermodynamics Activation Parameter on alkali catalyzed Solvolysis of Methyl Salicylate in water-DMF Media

A. K. Singh

Department of Chemistry, Teerthanker Mahaveer University, Moradabad, Uttar Pradesh, India

Article Info

Article history: Received 4 January 2015 Received in revised form 10 January 2015 Accepted 28 August 2015 Available online 15 September 2015

Keywords

Ion-dipolar,

Solvent-Solute interaction, Activation parameter, Solvolysis, Iso-kinetic temperature

I. Introduction

By the previous research[1][2][3] on the effect of dipolar aprotic solvent, like DMF, DMSO, dioxane, Acetone have widely been studied on the acidic and basic hydrolysis of aliphatic ester but towards the study of solvent effect and mechanistic path of aromatic ester like methyl salicyte so far has paid very little attention.

So, in order to highlight the above noted idea, it has been proposed to make a kinetic study of the solvent effect of DMF on the alkali catalyzed hydrolysis of methyl salicylate.

2. Experiment

Purified Di-methyl formamide (DMF) of BDH grade and methyl salicylate of USSR grade were taken into use.

The kinetic of alkali catalyzed hydrolysis of ester was studied as usual[4][5] the values of specific rate constant were evaluated by making use of second order rate equation and are tabulated in table I.

Result and Discussion:

From the plot of logk versus mole%, table 2 and Fig 2 it is obvious that with the gradual addition of the organic cosolvent (DMF) in the reaction media, there is gradual depletion in the rate of reaction at all five different temperatures.

The following two factors seem to be responsible for depletion in the rate of reaction in solution, they are:

- (i) Decreasing the polarity of the medium as changing from polar water to less polar water-DMF medium
- (ii) Lowering of the bulk dielectric constant values of the medium.

Our interpretation has also been supported by Hugh and in gold [6], Laidler and Landskroener [7] and recently [8] [9].

3. Solvent effect on the Thermodynamic

Corresponding Author,

E-mail address: anilkumar2_singh@yahoo.com All rights reserved: http://www.ijari.org

Abstract

A kinetic study on Thermodynamic parameter of solvolysis reaction of methyl salicylate in water-DMF solvent system using different concentration of DMF (v/v) was made at four different temperature i.e. 20° C, 25° C, 30 ° C, 40 ° C. It was observed that with increasing concentration (mole %) of the organic co-

solvent in the reaction media, the ΔH^* and ΔS^* values of the reaction goes on

descending while ΔG^* value goes on enhancing. Hence, it was inferred that the reaction was entropy control.

The evaluated values of Iso-kinetic temperature are come to 202.62, which is less than 300, indicate weak interaction between solvent and solute present in the reaction media.

3.1 Activation Parameter

Similar to the ISO-composition Activation Energy (Ec) and ISO- dielectric Activation Energy (ED), The other thermodynamic Parameter such as enthalpy of activation (Δ H*), Entropy of activation Δ S* and free energy of activation Δ G* are also the better indicator of the solvent effect displayed by the solvent on the solvolysis reaction.

The values of all the three thermodynamic parameter i.e. ΔH^* , ΔS^* and ΔG^* at different mole of the organic component of the reaction media (DMF) have been synchronized in table-III On careful observation of the data it is found that ΔG^* value increase from 98.26 kJ/mole to 101.05 kJ/mole with change in proportion of DMF from 30 to 70% (v/v) at 200C. Though the enhancement is not very large, however, it cannot be overlooked.

The report of Yagil and Anbar [10] indicate that OH

ion of NaOH is hydrated with three molecule of water. In mixed aquo-organic co-solvent mixture, organic component molecule are expected to contribute to the process of dissolvent as they may be regarded as poor anion solvator in ΔG^* values with increasing mole% of organic co-solvent has been reported by Tommila [11] and cleave [12] on plotting ΔG^* value against mole% of DMF as shown in fig-1

The gradual increase in mole% of organic component of the reaction media with ΔG^* is indicative of salvation or desolvation of reactant as explained by Absolute Reaction Rate Theory and also reported by Elsemongy et al [13]

So far as the variation in ΔH^* and ΔS^* are concerned, it has been found from the plot of ΔH^* and ΔS^* against mole% as shown in fig-3 and fig-4 that both of them decrease with increase mole% of DMF. However on perusal of the Tab- IInd. It is interestingly observed, that out of all the three thermodynamic parameter of the reaction namely ΔG^* , ΔH^* and ΔS^* only ΔH^* and ΔS^* are found to decrease with Simultaneous increase in ΔG^* as well as with increase in mole% of the organic component of the reaction media. According to relation

 $\Delta G^* = \Delta H^* - T \Delta S^*$

It can easily be concluded that Simultaneous increase ΔG^* values with decrease in ΔH^* and ΔS^* value is only possible when the extant of depletion in ΔS^* values is greater than that found in ΔH^* . The regular depletion to the great extant in ΔS^* values in comparison to that of ΔH^* values clearly indicate that alkali catalyzed hydrolysis of methyl salicylate in water-DMF Enthalpy promoting and Entropy deactivating one. More over as found non- linear enhancement in ΔH^* value with Mole % in fig-3, give information of the fact that specific solvation is taking in water-DMF media as already reported by savile[14] et al. and it is also indicate that random distribution of the component are not acceptable.

The similar nonlinear variation in ΔG^* , ΔH^* and ΔS^* values with increase mole% of the organic co-solvent (DMF) in reaction media have also been reported by Tommila et al,[15] Hyne at al[16] and recently by singh et.al. [17]

3.2 Evaluation of ISO-kinetic Temperature and Solvent-Solute Interaction

In the light of Barclay and Butler[13] relationship between enthalpy and entropy of Activation, the value of Iso-kinetic temperature of alkali catalyzed hydrolysis of methyl salicylate in DMF media has been evaluated which comes to be 202.62 which is much less than 300(Fig-6).

From the value of ISO-kinetic temperature, it is concluded that there is a slow change in the structure of the reactant or in solvent or in both due to weak interaction between solvent and solute present in the reaction media consisting of DMF in similar ways as reported by Lefler [14]. Our this conclusion has also been recently reported by [15][16].

Table: 1	 Specific Rate 	Constant [k x103	(dm) ³ /mole/mint]
----------	-----------------------------------	------------------	-------------------------------

Temp	$4 + \log K$							
in ^o C	30%	40%	50%	60%	70%			
20 ⁰ C	12.58	9.81	7.16	5.24	4.01			
25 ^o C	19.27	14.45	10.47	7.58	5.75			
30 ⁰ C	28.18	20.41	14.96	10.83	8.12			
35°C	40.73	29.51	21.13	15.48	11.35			
40 [°] C	57.54	41.97	29.17	21.33	15.81			



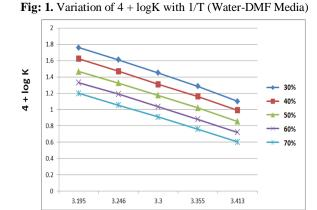




 Table: 2. Variation of 4+logK values with mole % (Water-DMF media) of Alkaline Hydrolysis of Methyl Salicylate

% of	Mole	4+log K							
DMF	%	20 ⁰ C	25°C	30 [°] C	35°C	40 [°] C			
30 %	9.12	1.100	1.285	1.450	1.610	1.760			
40 %	13.50	0.992	1.160	1.310	1.470	1.623			
50 %	18.96	0.855	1.020	1.175	1.325	1.465			
60 %	25.98	0.720	0.880	1.035	1.190	1.329			
70 %	35.27	0.604	0.760	0.910	1.055	1.199			

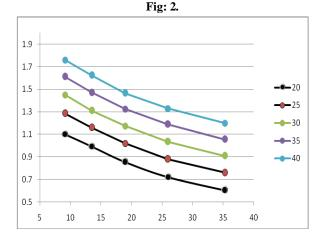
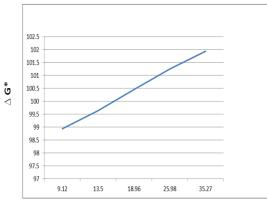


Table: 3

Table: 3. Thermodynamics Activation Parameters of the Reaction in Water- DMF Media ΔH^* and ΔG^* in KJ/Mole, ΔS^* in L/K/Mole

% of DMF	Mole %	∆H [*] in Kj/Mole	20	⁰ C	25	⁰ C	30	⁰ C	35	⁰ C	40	⁰ C
Divit		113/101010	$\Delta \mathbf{G}^*$	$-\Delta S^*$								
30%	9.12	50.33	98.26	163.58	98.94	163.12	99.69	162.90	100.45	162.72	101.24	162.65
40%	13.50	49.54	98.87	168.36	99.64	168.15	100.51	168.21	101.28	167.98	102.06	167.79
50%	18.96	48.92	99.64	173.10	100.46	172.91	101.52	173.59	102.14	172.79	103.01	172.81
60%	25.98	46.02	100.40	187.30	101.25	185.33	102.11	185.11	102.94	184.80	103.83	184.69
70%	35.27	45.44	101.05	189.79	101.94	189.59	102.84	189.43	103.74	189.28	104.61	189.04

Fig: 3. Variation of ΔG^* with Mole % (Water-DMF Media)



mole%

Fig: 4. Variation of ΔH^* with Mole % (Water-DMF Media)

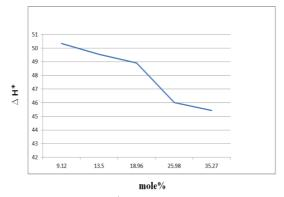


Fig: 5. Variation of $\Delta S^* + 200$ with Mole % (Water-DMF Media)

Reference

- Jose A. et. al., Solvent effect on the Enthalpy and Entropy of Activation for the Hydrolysis of B-Lactones, J. Solvation, chem., 37, 2008, 451-457
- [2] Magda F. Kinetics of the reaction of 2- chloro-quinone with hydroxide ion in ACN –H₂O and DMSO- H₂O, J. Solution. Chem, 40, 2011, 1258-1270
- [3] A. Nand et. al., Solvent effect on the kinetics of amide bond cleavage in P-chloro and P- bromo oxazolinones in Acetonitrile-water mixture., J., solution, chem, 41, 2150-2163, 2012
- [4] A. K. Singh, A kinetics study of the solvent effect on the solvolysis of methyl salicylate in water-DMSO media, Nap. Ind. Adv. Resh. J. of Sc., 12, 2013, 101-106
- [5] Monalisa et. al., Studies on the solvent effect of Aquo-Alcohol Solvent System on the Solvolysis of aliphatic methanoate, Nap. Ind. Adv. Resg. J. of Sc. 12, 2013, 89-100
- [6] E. D. Huges, C. K. Ingold, Structure and mechanism in organic chemistry" Dress 4 thaca, Newyork 1953, chap-7
- [7] K. J. Laidler, P. A. Landskroenor, Trans. Faraday Soe., 52, 200-210, 1956

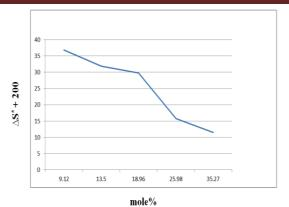
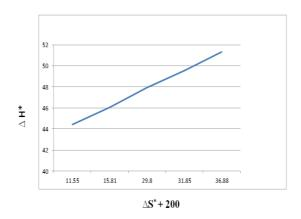


Fig: 6. Variation of ΔH^* with $\Delta S^* + 200$ with Mole % (Water-DMF Media)



- [8] R. T. Singh et. al., Studies on the changes in rate, mechanistic pathways and Thermodynamic Activation parameter of catalyzed solvolysis of aliphatic formate, Nap. Indian. Adv. Resh. J. of Sc., 12, 53-66, 2013
- [9] R. T. Singh et. al. A kinetic study on the solvolysis of heavier tatly acid Ester in aquo-n-proponal solvent System, Nepier Ind. Adv. Resch. J. Sc., 12, 2013, 67-71
- [10] G. Yagil, R. J. Anbar, Am-chem. Soc., 85, 1963, 2396
- [11] E. Tommila, The Influence of solvent on reaction velocity XII. The solvolysis of alkyl benzene sulphonates in aceton-water and dioxane-water Acta. Chem/ Sc and, 9, 1951, 975-988
- [12] N. J. Cleave, Soum. Kem. 26B, 1953, 79-80
- [13] M. M. Elsemongy et. al. Z physic. Chm. (new fold), 94, 69, 1975.
- [14] B. J. Savile et al. J. chm Soc. 4114, 1955
- [15] E. Tommila, E. Mevikallio, Effect of the solvent on reaction velocity (x) Hydrolysis of alkyl ester of benzene sulphonic kemistil. 26B, 1953, 79-80
- [16] J. B. Hyne, R. F. Husdan, J. Chm, 34, 863-1956
- [17] R. N. Singh et. al. A kinetics study on the solvolysis of heavier tatly acid Ester in aquo-n-proponol solvent system, Napier. Ind. Adv. Resch. J. Sc., 12, 2013, 67-71

IJARI